

S33A2-6030CS(L/R)A

60 in x 30 in x 76 in (1525 mm x 760 mm x 1930 mm)



FEATURES

- Reinforced Age-In-Place Backing
- Durable high gloss finish
- Smooth wall, 4 piece molded sectionals
- Pre-leveled base
- Caulkless installation
- Leakproof right angle joint flanges
- Easy wedge & lock installation
- Multiple integral soap shelves
- Left, right drain
- Slip resistant, textured bottom
- Available in White
- 15-year residential limited warranty



What is A² Composite?

Lightweight and durable, our A² Composite is an engineered compound of resin, glass and special fillers formed into sheets. These sheets are then placed under high pressure and heat to liquefy the compound, allowing it to flow and take the shape of almost any form imaginable. The results are simple, stylish and a snap to install.

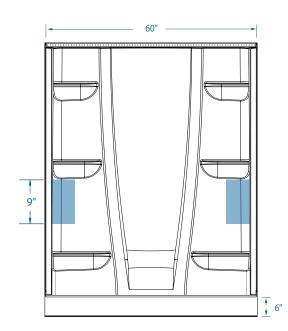
What Does Reinforced Age-In-Place Backing Mean?

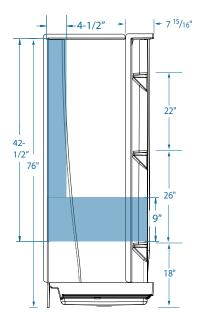
Our reinforced walls have wood support installed on the back of every back and sidewall to provide support for the installation of grab bars. You may not need them today, but they are there to offer support when you need it in the future.

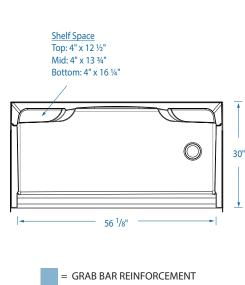


S33A2-6030CS(L/R)A

60 in x 30 in x 76 in (1525 mm x 760 mm x 1930 mm)







 $FEATURES \qquad \hbox{Dimensional Tolerance} \pm \text{\%".} \ Dimensions needed for site preparation should be measured from the unit. Stream 33 assumes no responsibility for preparatory work.}$

Type

Alcove

Model #	Material	Wall Finish	Pieces	Drain	Seat	Net Wt.	Pkg. Wt.
S33A2-6030CS(L/R)A	A ² Composite	Smooth	4	Left (L) or Right (R)	-	136 lbs (62 kg)	144lbs (66 kg)

DIMENSIONS

FRAMING DIMENSIONS

D Depth

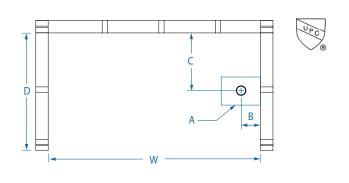
31 ¼ in

(790 mm)

60 in

(1525 mm)

Specifications					
60 in (1525 mm)					
31 ¼ in (790 mm) / 30 in (760 mm)					
77 % in (1965 mm) / 76 in (1930 mm)					
56 % in (1425 mm)					
6 in (150 mm)					
14 in (355 mm)					
8 ½ in (215 mm)					
3 ¼ in (85 mm) / Ø					



Α

Box Out

В

8 ½ in

(215 mm)

c

14 in

(355 mm)

stream33.com 05/18